

FEATURES & BENEFITS

- Wall face vitreous china
- Designed for easy installation
- WDI Internals
- Easy Clean Design / Soft Close Seat
- WELS Rating :4 Star, 4.5/3L Flush

SIZE

- 365mm W x 700mm D x 830mm H
- S-Trap set out 60-220mm
- P-Trap 180mm

COLOUR

- White

MANUFACTURING MATERIALS

- Vitreous China

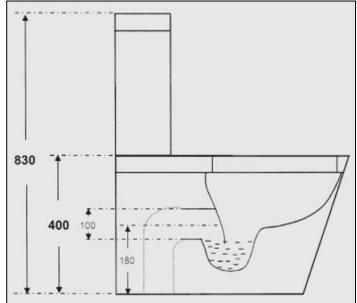
GUARANTEE

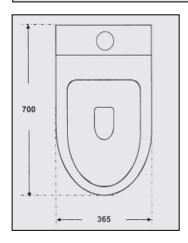
- All Alpine cabinets come with a genuine 5 Year Warranty which covers materials used and workmanship at the time of manufacture.

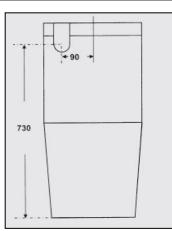
Dimensions and set-outs are correct at the time of publication, however the manufacturer/ distributor takes no responsibility for printing errors.

The manufacturer/distributor reserves the right to vary specifications or delete models from their range without prior notification.









www.alpinekb.com.au