

### **FEATURES & BENEFITS**

- Wall face vitreous china
- Designed for easy installation
- WDI Internals
- Easy Clean Design / Soft Close Seat
- WELS Rating :4 Star, 4.5/3L Flush

### **SIZE**

- 365mm W x 655mm D x 825mm H
- S-Trap set out 60-220mm
- P-Trap 180mm

# **COLOUR**

- White

### **MANUFACTURING MATERIALS**

- Vitreous China

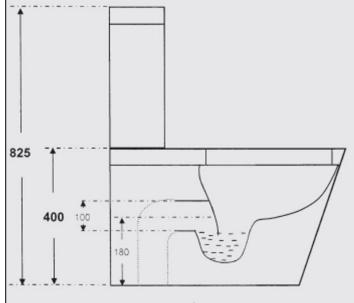
# **GUARANTEE**

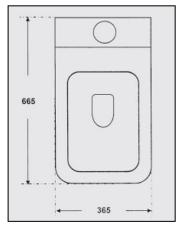
- All Alpine cabinets come with a genuine 5 Year Warranty which covers materials used and workmanship at the time of manufacture.

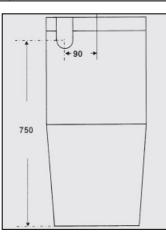
Dimensions and set-outs are correct at the time of publication, however the manufacturer/ distributor takes no responsibility for printing errors.

The manufacturer/distributor reserves the right to vary specifications or delete models from their range without prior notification.









www.alpinekb.com.au